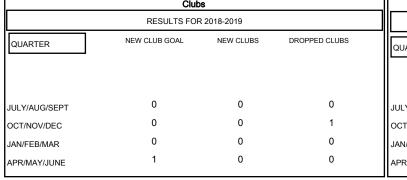


MONTHLY MEMBERSHIP PROGRESS REPORT

District 25 E

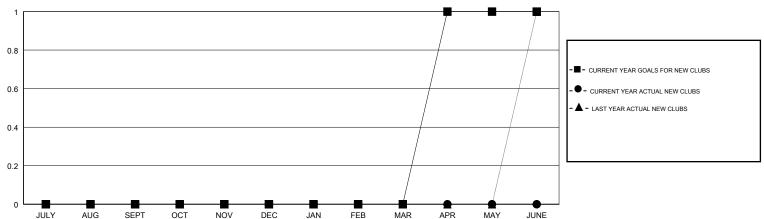
Results as of: 03/31/2019

GMT: STEVE ANTON LOCATION INDIANA GMT CA Clubs Members RESULTS FOR 2018-2019 RESULTS FOR 2018-2019

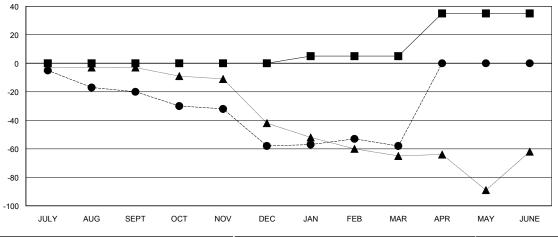


RESULTS FOR 2018-2019					
JULY/AUG/SEPT	0	34	53		
OCT/NOV/DEC	0	14	51		
JAN/FEB/MAR	5	37	31		
APR/MAY/JUNE	30	0	0		

GOALS AND ACTUAL NEW CLUBS CUMULATIVE







-■- MEMBER GROWTH NET GOAL	
- ● - MEMBER GROWTH ACTUAL	
- ▲ - LAST YEAR MEMBERSHIP ACTUAL	

DROPPED CLUBS: 1	
DROPPED MEMBERS	
DECEASED	17
CLUB CANCELLED	0
OTHER	118
TOTAL	135

30 CLUBS OF 63 ADDED 1 OR MORE NEW MEMBERS	GENDER DISTRIBUT MALE FEMALE Women Percentage Fiscal	910 (63.95%) 513 (36.05%)
	TOTAL FAMILY LINIT MEMBI	

CLICK HERE FOR CUMULATIVE

MEMBERSHIP DATA

FAMILY MEMBERS PAYING HALF

DUES

270

529